
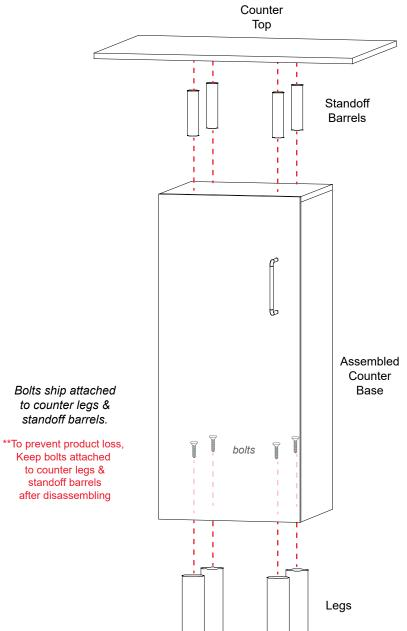
Order #XXXXX ECO-1C Pedestal

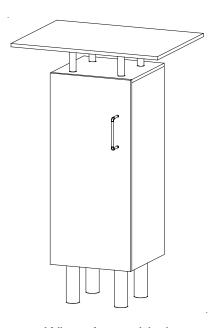


Cabinet Door will clip into pre-installed base plate. Place front of hinge then clip back in place.



- 1) Attach flat panels together as shown.
- 2) Connect door & shelf.
- 3) Attach bottom legs to bottom panel of pedestal, using bolts from inside counter assembly.
- 4) Attach counter top atop assembled pedestal using standoff barrels. See Counter Top Attachment detail.





When Assembled

Counter Top Attachment Attach standoff barrels to nut serts underside of Counter Top, using threaded pins. CounterTop threaded Standoff Barrels Counter bolts Connect standoff barrels to top of Counter, using bolts from inside counter assembly

